Proposed Brewery, Restaurant, Shop and Cellar Door

Operational Management Plan

Opening Hours – Five (5) Days per Week (Weekdays and Weekends combo)

Full time Employees – Six (6) newly created positions

Restaurant (café) and or occasional event space, patrons - Maximum 60 people












ADDRESS: Lot 8195, 341 Green Rd, Channyb










		DOCUMENT CONTROL TABLE						
chos	VERSION	DESCRIPTION	CHECK BY	DATE				
buildingdesign.com.au	21	Alts 2 Outdoor Seating - Issued for review	DB	04/12/2024				
uildingdesign.com.au	22	Working Drawing 2 - Issued for review	DB	24/12/2024				
bildingdesign.com.do	23							
	24							
DR:	25							
	26							
	27							
	28							
	29							
ybearup, WA 6258	30							

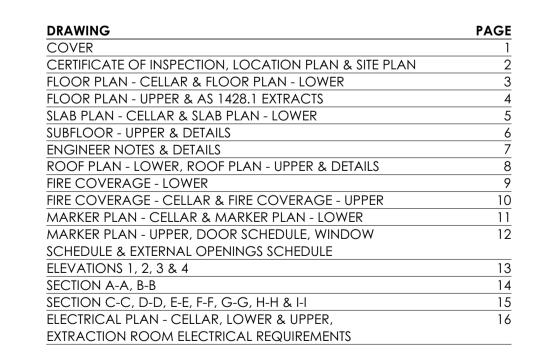
Building Surveyor

Thermal Energy Consultant









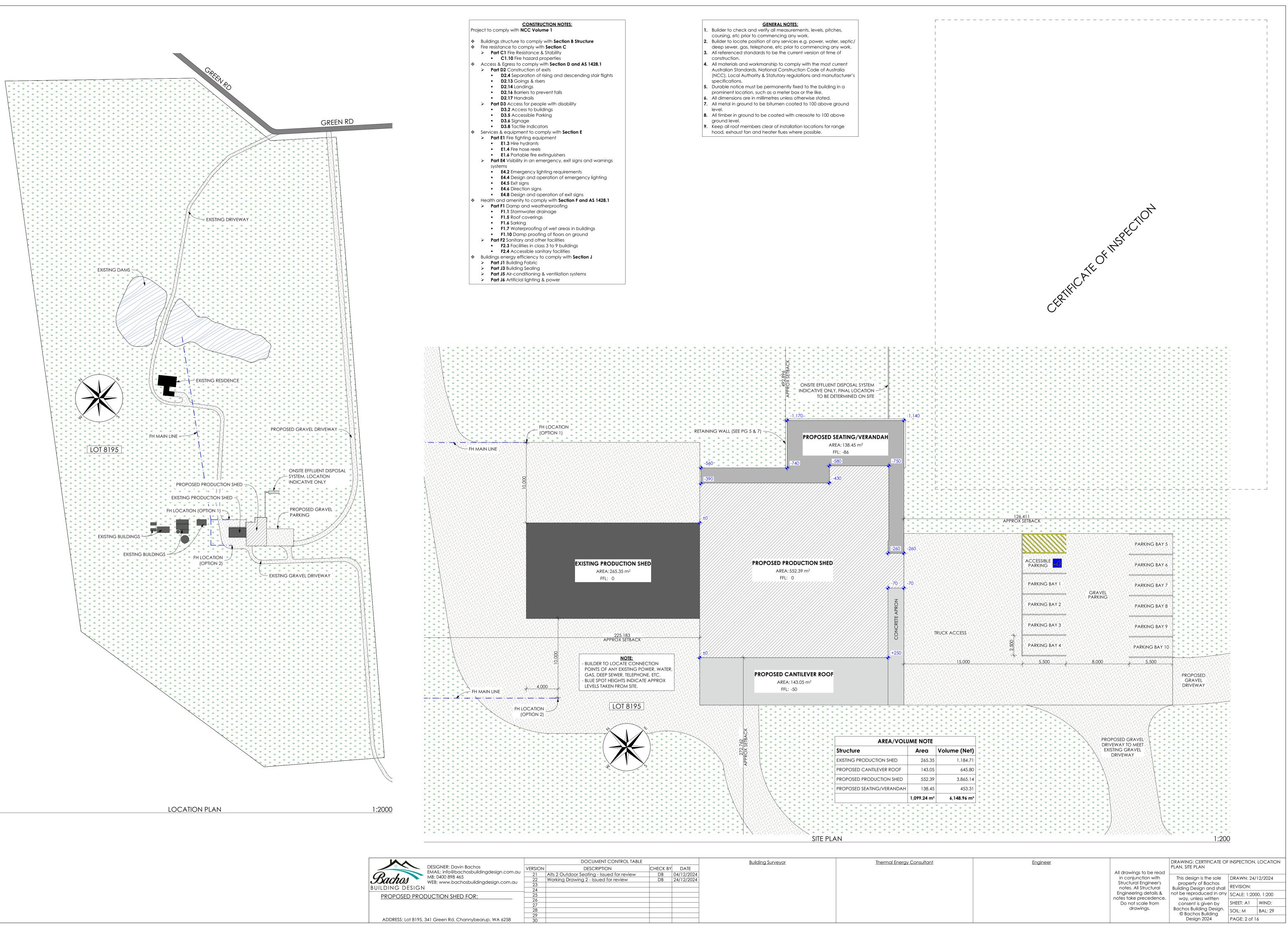
<u>Engineer</u>

All drawings to be read in conjunction with Structural Engineer's notes. All Structural Engineering details & notes take precedence. Do not scale from drawings.

DRAWING: COVER

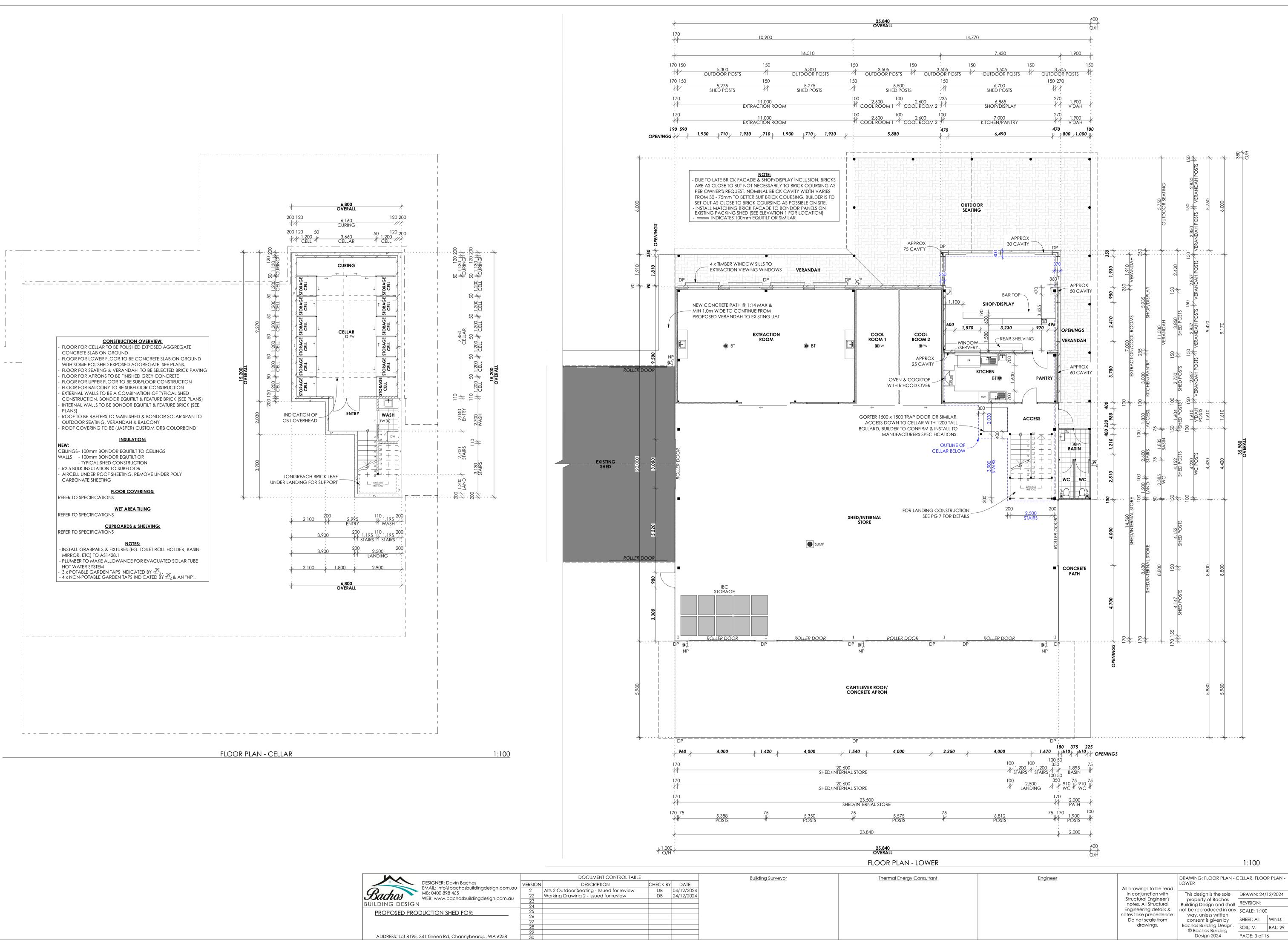
This design is the sole property of Bachos Building Design and shall not be reproduced in any way, unless written consent is given by Bachos Building Design. © Bachos Building Design 2024

	DRAWN: 24/	12/2024
	REVISION:	
ıy	SCALE:	
	SHEET: A1	WIND:
	SOIL: M	BAL: 29
	PAGE: 1 of 1	6






	DOCUMENT CONTROL TABLE				
chos	VERSION	DESCRIPTION	CHECK BY	DATE	
buildingdesign.com.au	21	Alts 2 Outdoor Seating - Issued for review	DB	04/12/2024	
uildingdesign.com.au	22	Working Drawing 2 - Issued for review	DB	24/12/2024	
olidingdesign.com.do	23				
	24				
DR:	25				
	26				
	27				
	28				
	29				
ybearup, WA 6258	30				







FLOOR COVERINGS: REFER TO SPECIFICATIONS

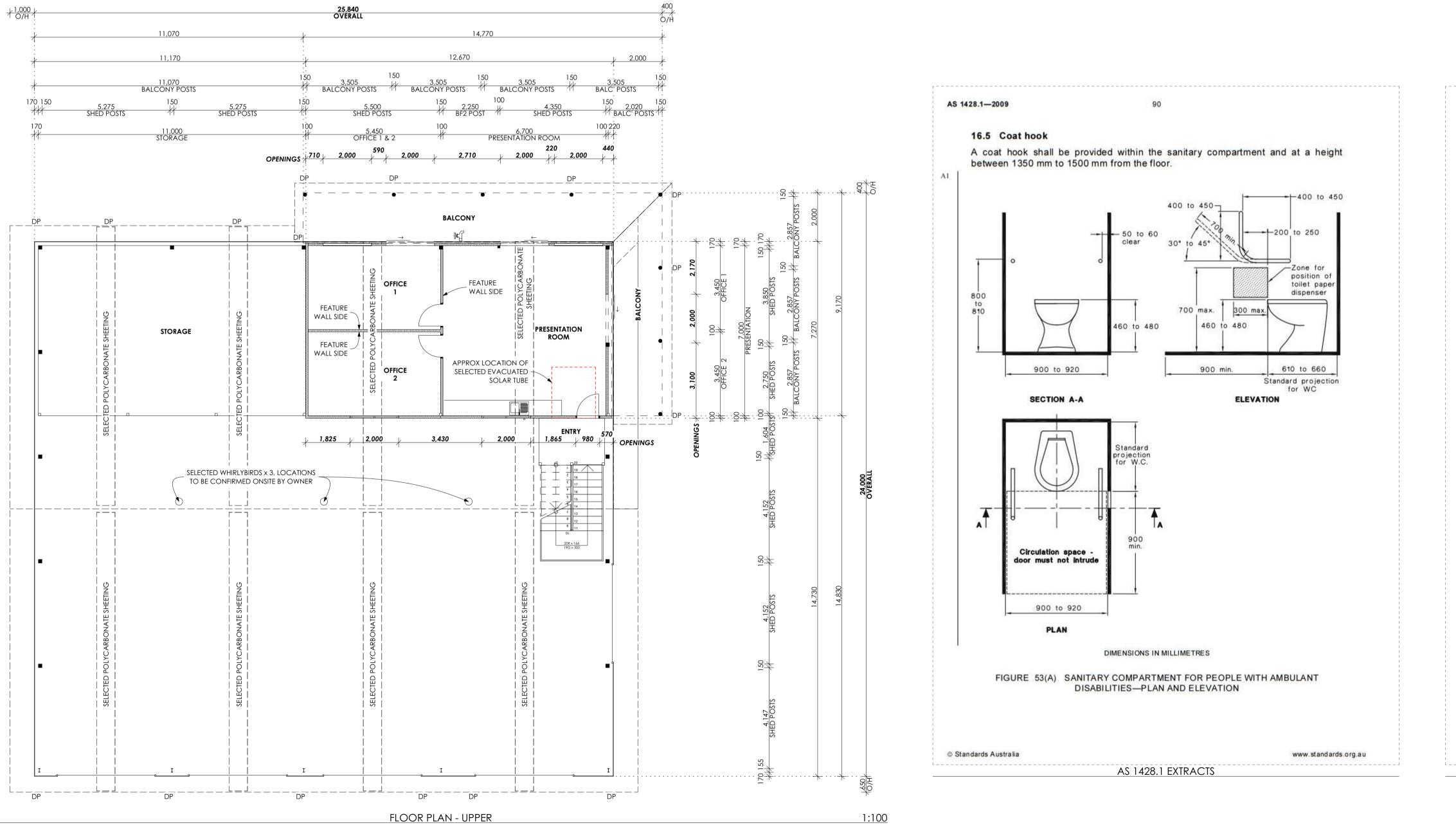
WET AREA TILING REFER TO SPECIFICATIONS

CUPBOARDS & SHELVING: REFER TO SPECIFICATIONS

NOTES: - INSTALL GRABRAILS & FIXTURES (EG. TOILET ROLL HOLDER, BASIN MIRROR, ETC) TO AS1428.1

- PLUMBER TO MAKE ALLOWANCE FOR EVACUATED SOLAR TUBE

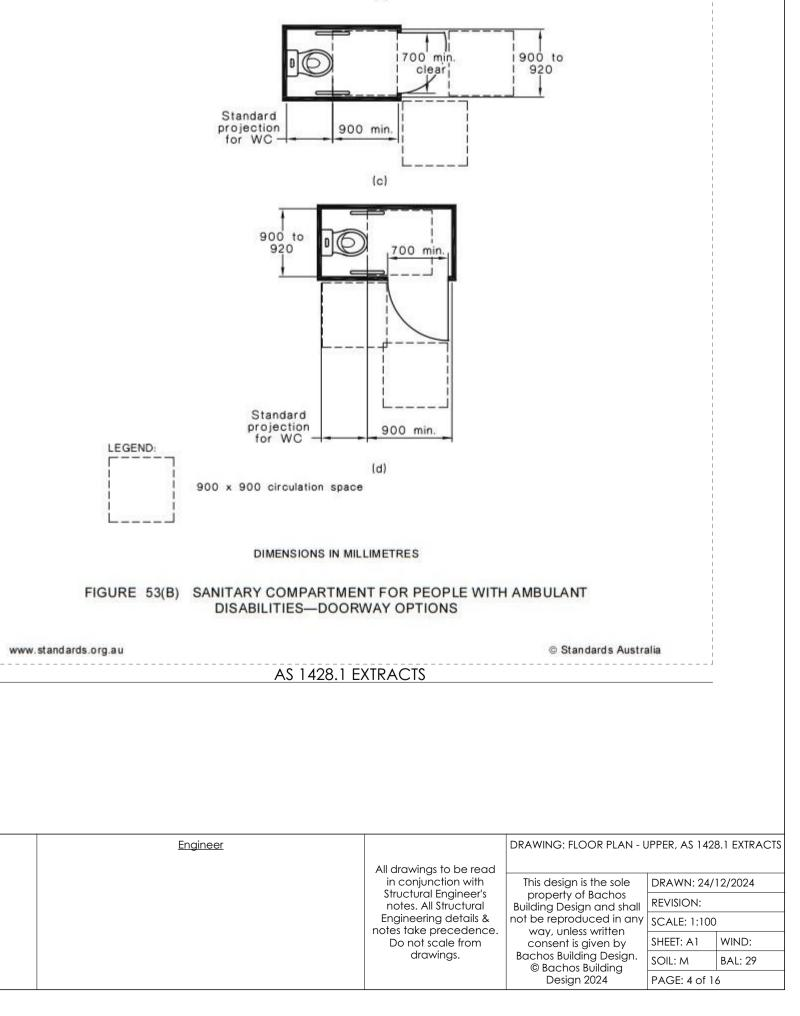
HOT WATER SYSTEM - 3 x POTABLE GARDEN TAPS INDICATED BY 🛱 . - 4 x NON-POTABLE GARDEN TAPS INDICATED BY 🛱 & AN "NP".



FLOOR PLAN - UPPER



	DOCUMENT CONTROL TABLE				Building Surveyor	Thermal Energy Consultant
Bachos	VERSION	DESCRIPTION	CHECK BY	DATE		
hosbuildingdesign.com.au	21	Alts 2 Outdoor Seating - Issued for review	DB	04/12/2024		
osbuildingdesign.com.au	22	Working Drawing 2 - Issued for review	DB	24/12/2024		
ospolialingaesign.com.ao	23					
	24				-	
FOR:	25				-	
	26					
	27 28					
	20					
annyboarun W/A 6258	27				-	



91

900 min.

(a)

900 min.

(b)

Standard

projection 900 for WC

Standard

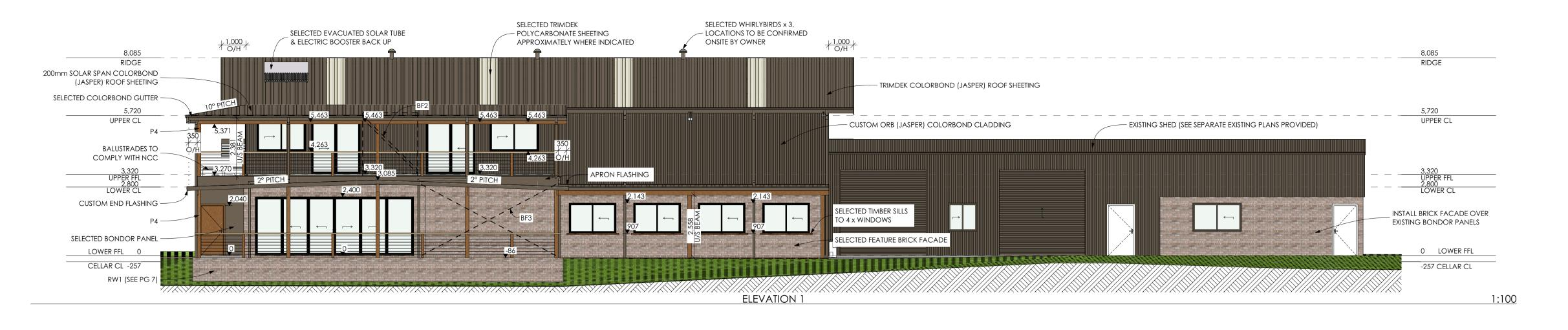
projection

for WC

clear

AS 1428.1-2009

1900

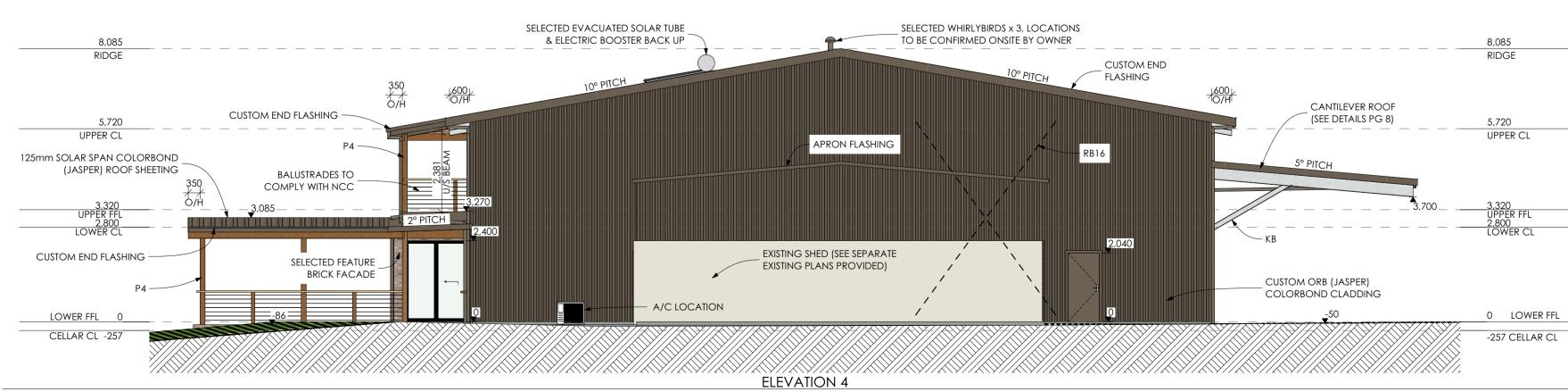


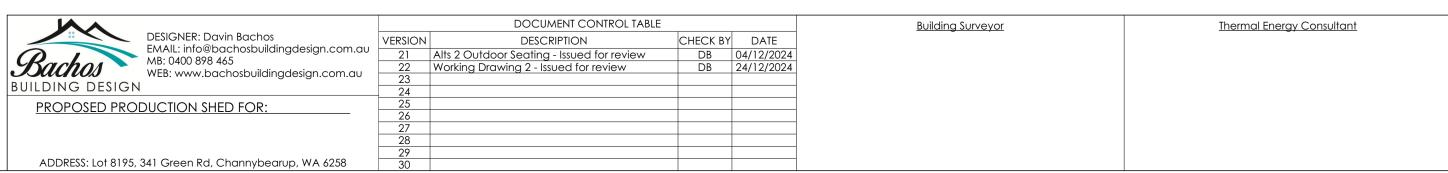
LOWER FFL (CELLAR CL -257

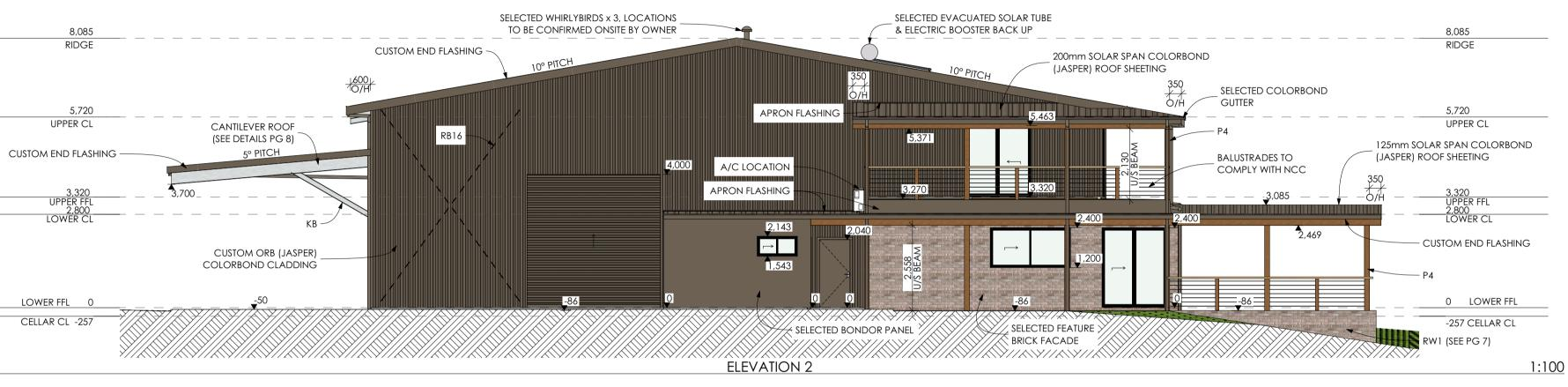
BALUSTRADE NOTE: ALL BALUSTRADE TO COMPLY WITH N.C.C PART 3.9.2.5. STEEL WIRE BALUSTRADE TENSION TO COMPLY WITH TABLES 3.9.2.1 & 3.9.2.3

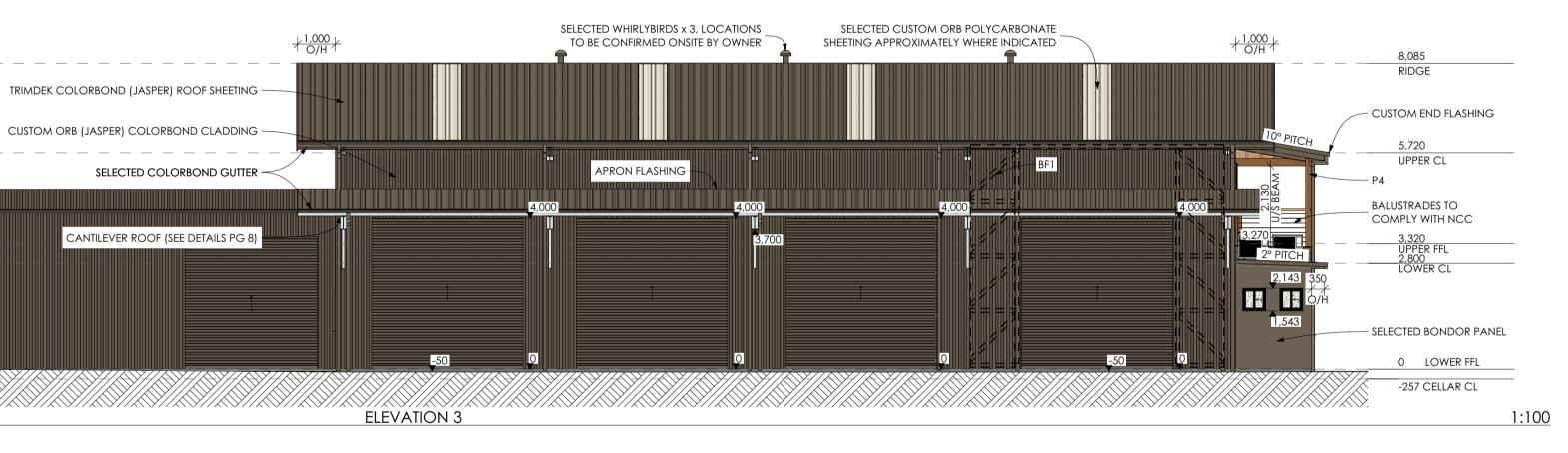
NOTE: APPROX 400 WIDE APRON FLASHING TO REMOVE VALLEY TRAY REQUIREMENT BY COVERING ENTIRE O/H DISTANCE WHERE OUTDOOR SEATING & VERANDAH VALLEY MEET BALCONY.

> 8,085 _ _ _ _ _ _ _ _ _ _ _ _ _ _ _ _ _ _ RIDGE 5,720 UPPER CL EXISTING SHED (SEE SEPARATE EXISTING PLANS PROVIDED) -UPPER FF LOWER CI LOWER FFL CELLAR CL -257









1:100

Engineer		DRAWING: ELEVATION 1, ELEVATION 2, ELEVATION 3, ELEVATION 4			
	All drawings to be read in conjunction with Structural Engineer's notes. All Structural	This design is the sole property of Bachos Building Design and shall not be reproduced in any way, unless written consent is given by Bachos Building Design. © Bachos Building Design 2024	DRAWN: 24/12/2024 REVISION:		
	Engineering details & notes take precedence. Do not scale from				
			SHEET: A1	WIND:	
	drawings.		SOIL: M	BAL: 29	
			PAGE: 13 o	of 16	